Chapter 55

Ecosystems

PowerPoint® Lecture Presentations for

Biology

Eighth Edition
Neil Campbell and Jane Reece

Lectures by Chris Romero, updated by Erin Barley with contributions from Joan Sharp

Key concepts


- Ecosystem ecologists concern the factors influencing (1) energy flow and (2) chemical cycling in ecosystems.
- 2. Human activities now dominate most chemical cycles on Earth.

Overview: Observing Ecosystems

- An ecosystem consists of all the organisms living in a community, as well as the abiotic factors with which they interact
- Ecosystems range from a microcosm, such as an aquarium, to a large area such as a lake or forest

- Regardless of an ecosystem's size, its dynamics involve two main processes: energy flow and chemical cycling
- Energy <u>flows through</u> ecosystems while matter <u>cycles</u> within them

Fig. 55-1



Copyright © 2008 Pearson Education, Inc., publishing as Pearson Benjamin Cummings.

Concept 55.1: Physical laws govern energy flow and chemical cycling in ecosystems

- Ecologists study the transformations of energy and matter within their system
- The first law of thermodynamics states that energy cannot be created or destroyed, only transformed
- The second law of thermodynamics states that every exchange of energy increases the entropy of the universe

Conservation of Mass

- The law of conservation of mass states that matter cannot be created or destroyed
- Chemical elements are continually recycled within ecosystems
- Ecosystems are open systems, absorbing energy and mass and releasing heat and waste products

Energy, Mass, and Trophic Levels

- Autotrophs build molecules themselves using photosynthesis or chemosynthesis as an energy source; <u>heterotrophs</u> depend on the biosynthetic output of other organisms
- Energy and nutrients pass from primary producers (autotrophs) to primary consumers (herbivores) to secondary consumers (carnivores) to tertiary consumers (carnivores that feed on other carnivores)

A cave pool (chemosynthesis)



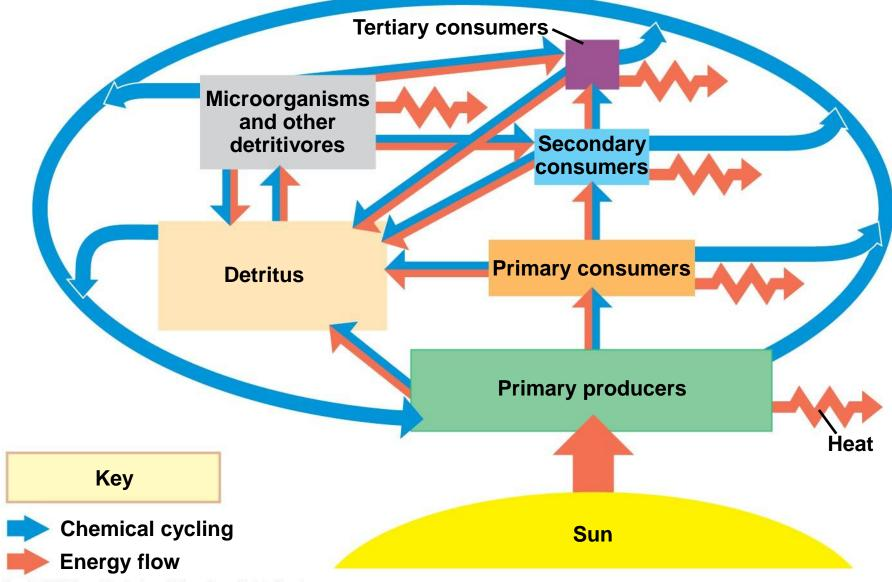
Copyright © 2008 Pearson Education, Inc., publishing as Pearson Benjamin Cummings.

- Detritivores, or decomposers, are consumers that derive their energy from detritus, nonliving organic matter
- Prokaryotes and fungi are important detritivores
- Decomposition connects all trophic levels

Fungi decomposing a dead tree



Energy and nutrient dynamics in an ecosystem



Copyright © 2008 Pearson Education, Inc., publishing as Pearson Benjamin Cummings.

Concept 55.2: Energy and other limiting factors control primary production in ecosystems

- Primary production in an ecosystem is the amount of light energy converted to chemical energy by autotrophs during a given time period
- The extent of photosynthetic production sets the spending limit for an ecosystem's energy budget

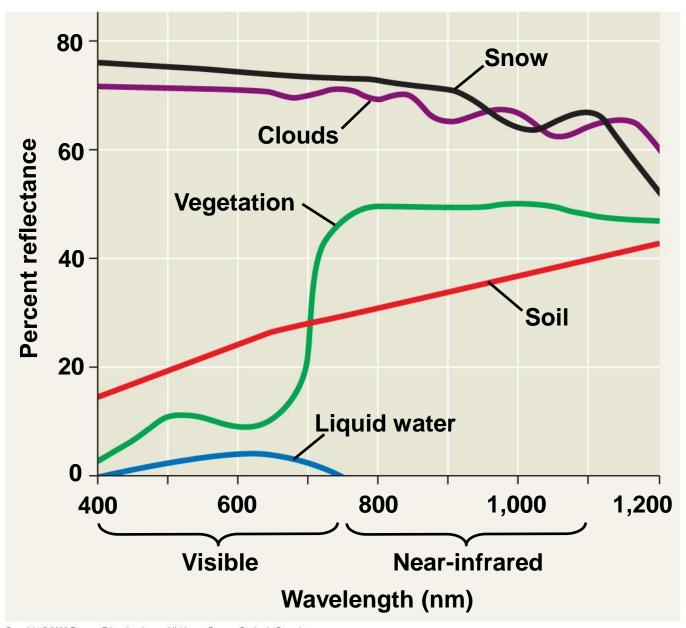
The Global Energy Budget

- The amount of solar radiation reaching the Earth's surface limits photosynthetic output of ecosystems
- Only a small fraction of solar energy actually strikes photosynthetic organisms, and even less is of a usable wavelength

Gross and Net Primary Production

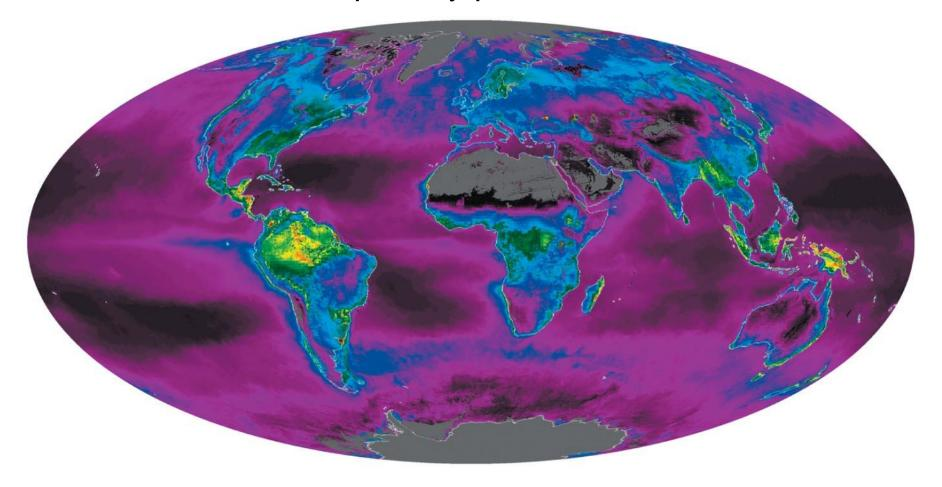
- Total primary production is known as the ecosystem's gross primary production (GPP)
- Net primary production (NPP) is GPP minus energy used by primary producers for respiration
- Only NPP is available to consumers
- Standing crop is the total biomass of photosynthetic autotrophs at a given time

Determining primary production with satellites



- Tropical rain forests, estuaries, and coral reefs are among the most productive ecosystems per unit area
- Marine ecosystems are relatively unproductive per unit area, but contribute much to global net primary production because of their volume

Global net primary production in 2002



Net primary production (kg carbon/m².yr)



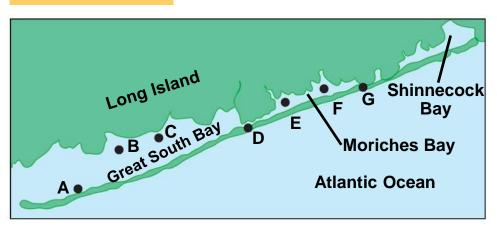
Primary Production in Aquatic Ecosystems

- In marine and freshwater ecosystems, both light and nutrients control primary production
- Depth of light penetration affects primary production in the photic zone of an ocean or lake

Nutrient Limitation

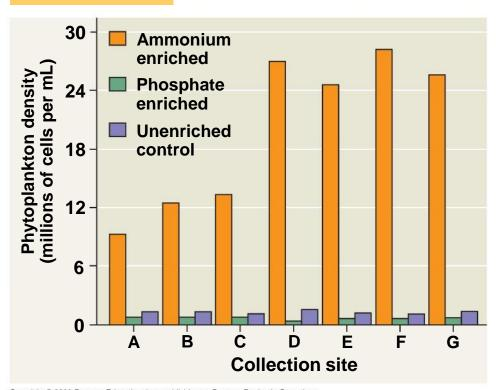
- More than light, nutrients limit primary production in geographic regions of the ocean and in lakes
- A limiting nutrient is the element that must be added for production to increase in an area
- Nitrogen and phosphorous are typically the nutrients that most often limit marine production

EXPERIMENT



Nutrient enrichment experiments confirmed that nitrogen was limiting phytoplankton growth off the shore of Long Island, New York

RESULTS



Copyright @ 2008 Pearson Education, Inc., publishing as Pearson Benjamin Cummings.

Experiments in the Sargasso Sea in the subtropical Atlantic Ocean showed that iron limited primary production

Table 55.1	Nutrient Enrichment Experiment
	for Sargasso Sea Samples

Nutrients Added to Experimental Culture	Relative Uptake of ¹⁴ C by Cultures*
None (controls)	1.00
Nitrogen (N) + phosphorus (P) only	1.10
N + P + metals (excluding iron)	1.08
N + P + metals (including iron)	12.90
N + P + iron	12.00

^{*14}C uptake by cultures measures primary production.

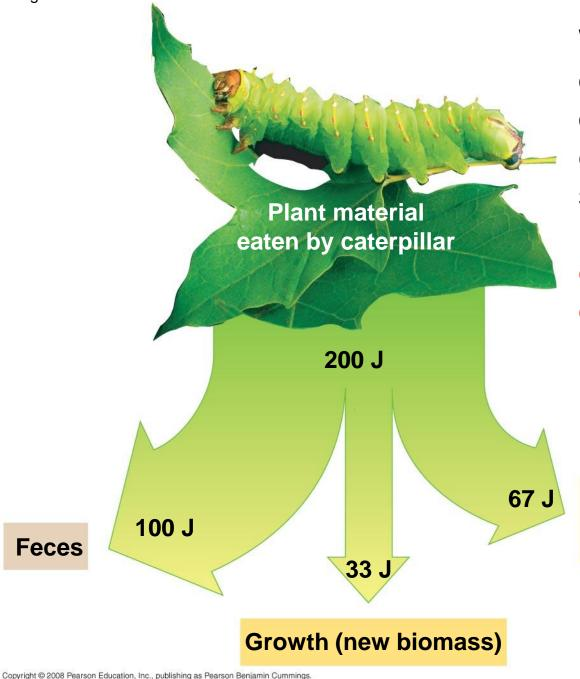
Source: D. W. Menzel and J. H. Ryther, Nutrients limiting the production of phytoplankton in the Sargasso Sea, with special reference to iron, *Deep Sea Research* 7:276–281 (1961).

- Upwelling of nutrient-rich waters in parts of the oceans contributes to regions of high primary production
- In some areas, sewage runoff has caused eutrophication of lakes, which can lead to loss of most fish species

Primary Production in Terrestrial Ecosystems

- In terrestrial ecosystems, temperature and moisture affect primary production on a large scale
- Actual evapotranspiration is the water annually transpired by plants and evaporated from a landscape

Fig. 55-9

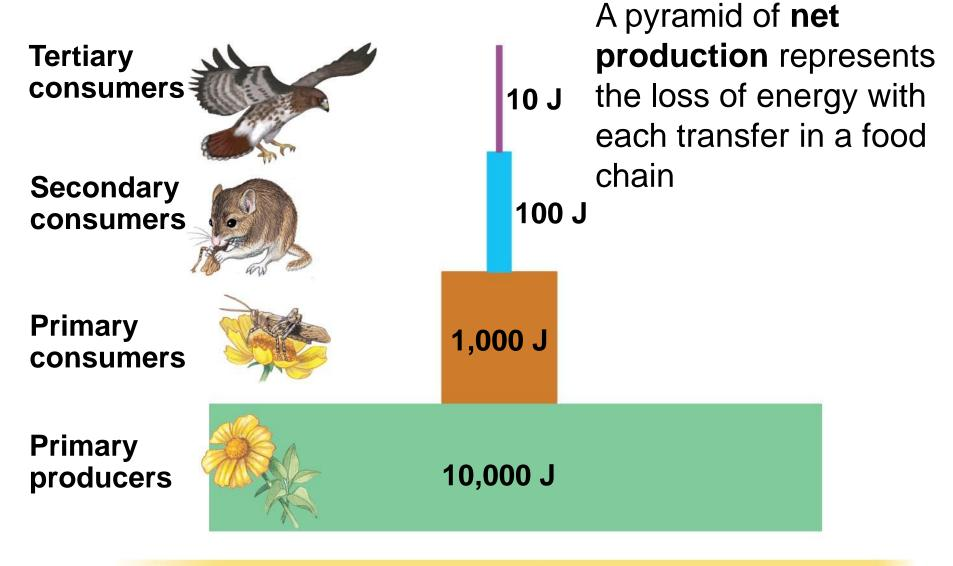


When a caterpillar feeds on a leaf, only about one-sixth of the leaf's energy is used for secondary production (the amount of chemical energy in food converted to new biomass during a given period of time)

Cellular respiration

Trophic Efficiency and Ecological Pyramids

- Trophic efficiency is the percentage of production transferred from one trophic level to the next
- It usually ranges from 5% to 20%
- Trophic efficiency is multiplied over the length of a food chain
- Approximately 0.1% of chemical energy fixed by photosynthesis reaches a tertiary consumer



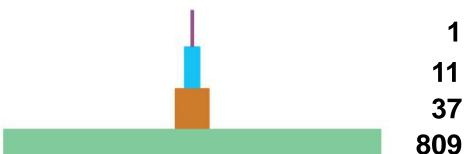
1,000,000 J of sunlight



Pyramids of biomass (standing crop) Dry mass (g/m²)

1.5

Tertiary consumers
Secondary consumers
Primary consumers
Primary producers



(a) Most ecosystems (data from a Florida bog)



(b) Some aquatic ecosystems (data from the English Channel)

Copyright © 2008 Pearson Education, Inc., publishing as Pearson Benjamin Cummings

- Certain aquatic ecosystems have inverted biomass pyramids: producers (phytoplankton) are consumed so quickly that they are outweighed by primary consumers
- Turnover time is a ratio of the standing crop biomass to production

- Dynamics of energy flow in ecosystems have important implications for the human population
- Eating meat is a relatively inefficient way of tapping photosynthetic production
- Worldwide agriculture could feed many more people if humans ate only plant material

The Green World Hypothesis: Most terrestrial ecosystems have large standing crops despite the large numbers of herbivores



Copyright @ 2008 Pearson Education, Inc., publishing as Pearson Benjamin Cummings.

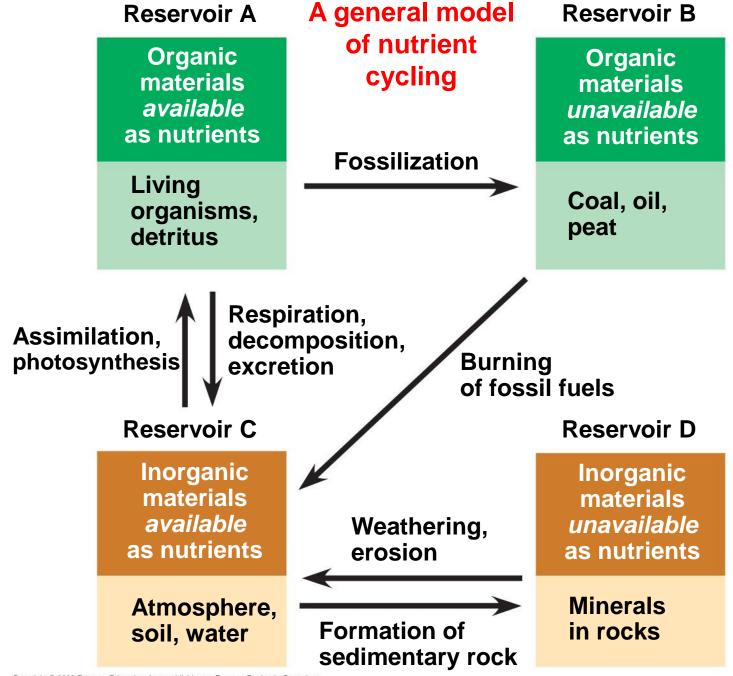
- The green world hypothesis proposes several factors that keep herbivores in check:
 - Plant defenses
 - Limited availability of essential nutrients
 - Abiotic factors
 - Intraspecific competition
 - Interspecific interactions

Concept 55.4: Biological and geochemical processes cycle nutrients between organic and inorganic parts of an ecosystem

 Nutrient circuits in ecosystems involve biotic and abiotic components and are often called biogeochemical cycles

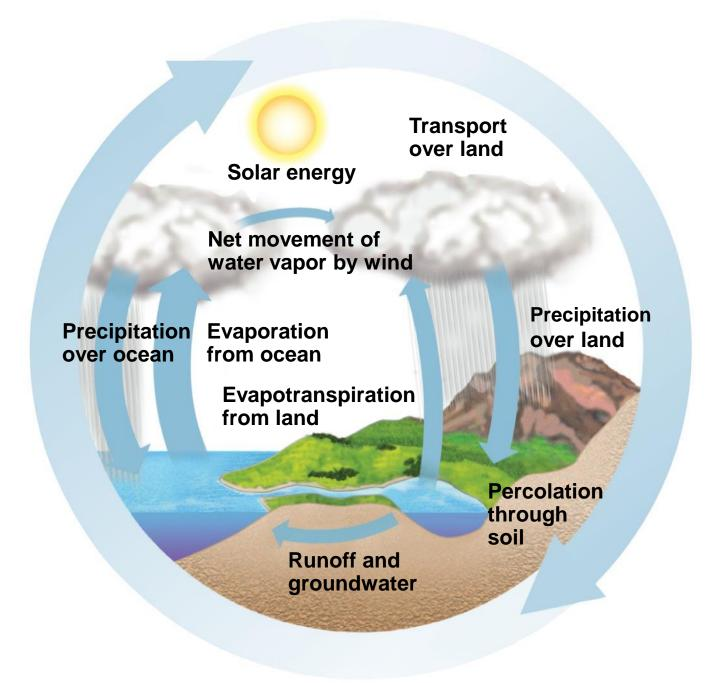
Biogeochemical Cycles

- Gaseous carbon, oxygen, sulfur, and nitrogen occur in the atmosphere and cycle globally
- Less mobile elements such as phosphorus, potassium, and calcium cycle on a more local level
- A model of nutrient cycling includes main reservoirs of elements and processes that transfer elements between reservoirs



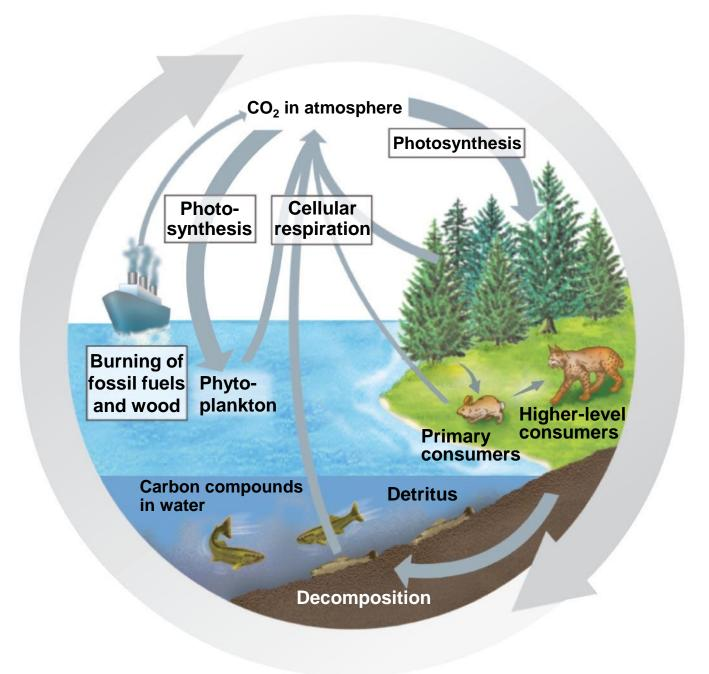
The Water Cycle

- Water is essential to all organisms
- 97% of the biosphere's water is contained in the oceans, 2% is in glaciers and polar ice caps, and 1% is in lakes, rivers, and groundwater
- Water moves by the processes of evaporation, transpiration, condensation, precipitation, and movement through surface and groundwater



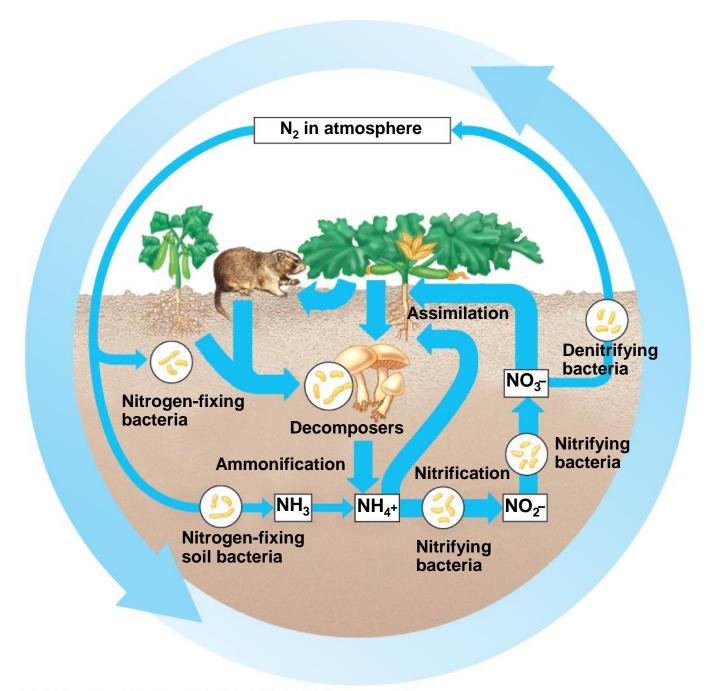
The Carbon Cycle

- Carbon-based organic molecules are essential to all organisms
- Carbon reservoirs include fossil fuels, soils and sediments, solutes in oceans, plant and animal biomass, and the atmosphere
- CO₂ is taken up and released through photosynthesis and respiration; additionally, volcanoes and the burning of fossil fuels contribute CO₂ to the atmosphere



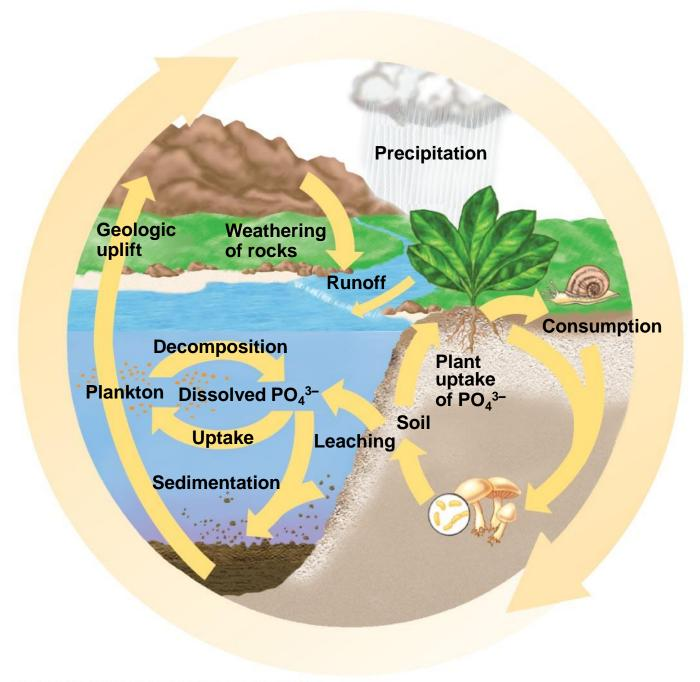
The Terrestrial Nitrogen Cycle

- The main reservoir of nitrogen is the atmosphere (N₂), though this nitrogen must be converted to NH₄⁺ or NO₃⁻ for uptake by plants, via nitrogen fixation by bacteria
- Organic nitrogen is decomposed to NH₄⁺ by ammonification, and NH₄⁺ is decomposed to NO₃⁻ by nitrification
- Denitrification converts NO₃⁻ back to N₂



The Phosphorus Cycle

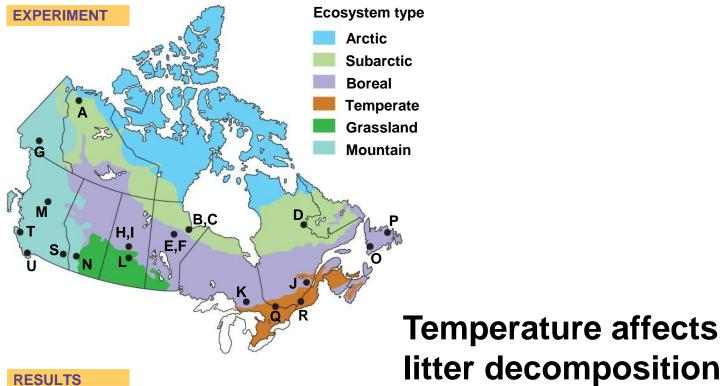
- Phosphorus is a major constituent of nucleic acids, phospholipids, and ATP
- Phosphate (PO₄³⁻) is the most important inorganic form of phosphorus
- The largest reservoirs are sedimentary rocks of marine origin, the oceans, and organisms
- Phosphate binds with soil particles, and movement is often localized



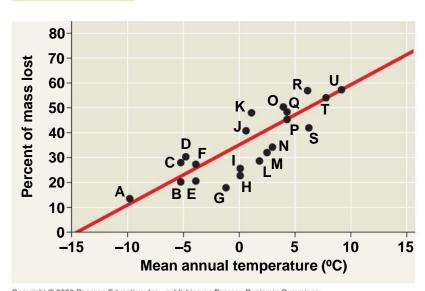
Decomposition and Nutrient Cycling Rates

- Decomposers (detritivores) play a key role in the general pattern of chemical cycling
- The rate of decomposition is controlled by temperature, moisture, and nutrient availability
- Rapid decomposition results in relatively low levels of nutrients in the soil

Fig. 55-15



RESULTS



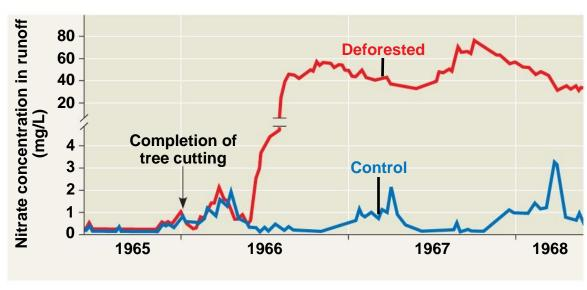
Copyright @ 2008 Pearson Education, Inc., publishing as Pearson Benjamin Cummings.

Fig. 55-16



Nutrient cycling in the Hubbard Brook Experimental Forest: an example of long-term ecological research

(b) Clear-cut watershed



(c) Nitrogen in runoff from watersheds

Copyright @ 2008 Pearson Education, Inc., publishing as Pearson Benjamin Cummings.

- Net losses of water and minerals were studied and found to be greater than in an undisturbed area (vegetation strongly regulates nutrient cycling)
- These results showed how human activity can affect ecosystems

Concept 55.5: Human activities now dominate most chemical cycles on Earth

- As the human population has grown, our activities have disrupted the trophic structure, energy flow, and chemical cycling of many ecosystems
- In addition to transporting nutrients from one location to another, humans have added new materials, some of them toxins, to ecosystems

Agriculture and Nitrogen Cycling

- The quality of soil varies with the amount of organic material it contains
- Agriculture removes from ecosystems nutrients that would ordinarily be cycled back into the soil
- Nitrogen is the main nutrient lost through agriculture; thus, agriculture greatly affects the nitrogen cycle

Fig. 55-17

Industrially produced fertilizer is typically used to replace lost nitrogen, but effects on an ecosystem can be harmful

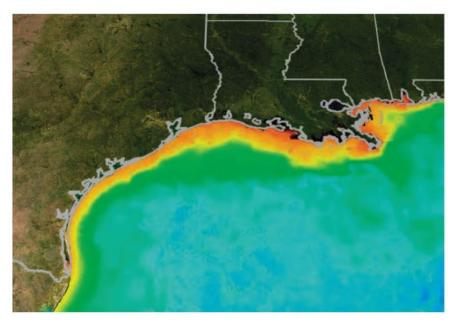


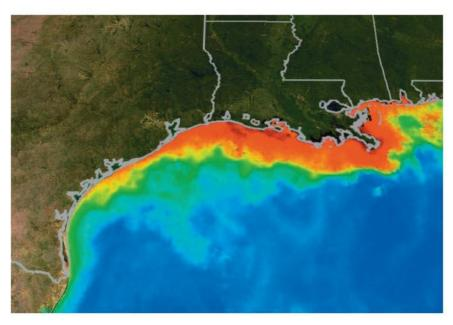
Copyright © 2008 Pearson Education, Inc., publishing as Pearson Benjamin Cummings.

Contamination of Aquatic Ecosystems

- Critical load for a nutrient is the amount that plants can absorb without damaging the ecosystem
- Remaining nutrients can contaminate groundwater as well as freshwater and marine ecosystems
- Sewage runoff causes cultural eutrophication, excessive algal growth that can greatly harm freshwater ecosystems

The dead zone arising from nitrogen pollution in the Mississippi basin





Winter

Summer

Copyright © 2008 Pearson Education, Inc., publishing as Pearson Benjamin Cummings.

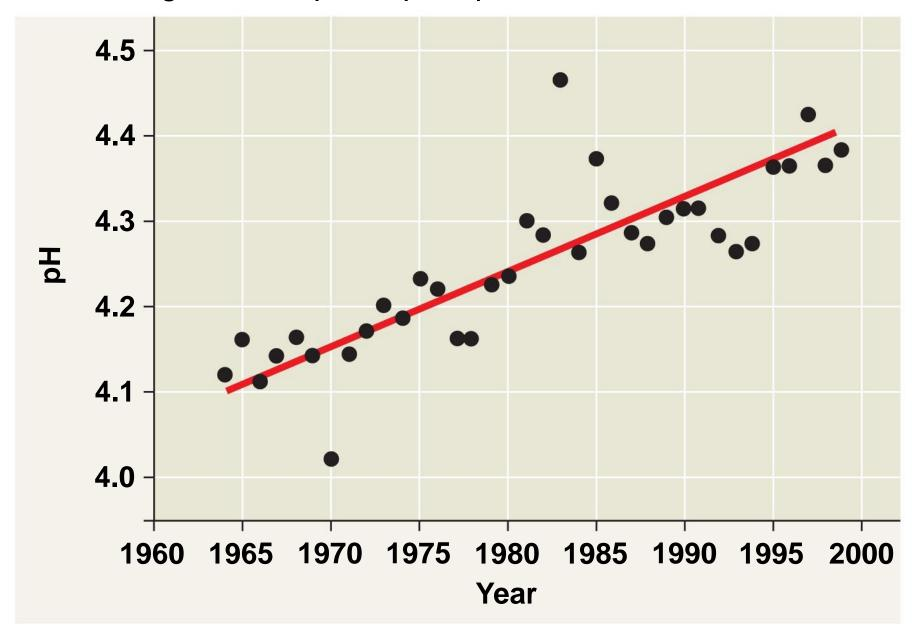
Acid Precipitation

- Combustion of fossil fuels is the main cause of acid precipitation
- North American and European ecosystems downwind from industrial regions have been damaged by rain and snow containing nitric and sulfuric acid
- Acid precipitation changes soil pH and causes leaching of calcium and other nutrients

 Environmental regulations and new technologies have allowed many developed countries to reduce sulfur dioxide emissions

Fig. 55-19

Changes in the pH of precipitation at Hubbard Brook

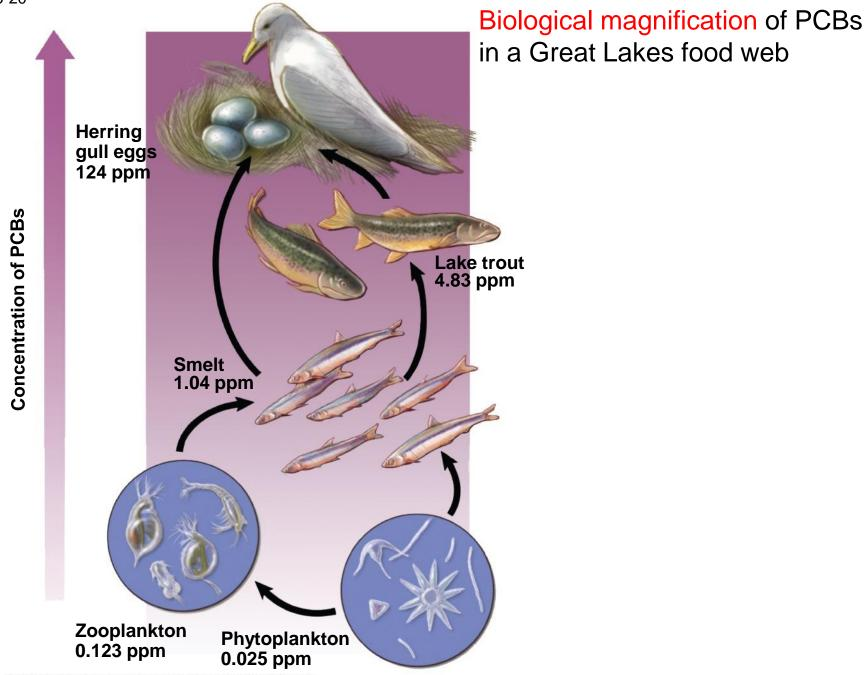


Toxins in the Environment

- Humans release many toxic chemicals, including synthetics previously unknown to nature
- One reason toxins are harmful is that they become more concentrated in successive trophic levels
- Biological magnification concentrates toxins at higher trophic levels, where biomass is lower

- PCBs and many pesticides such as DDT are subject to biological magnification in ecosystems
- In the 1960s Rachel Carson brought attention to the biomagnification of DDT in birds in her book Silent Spring

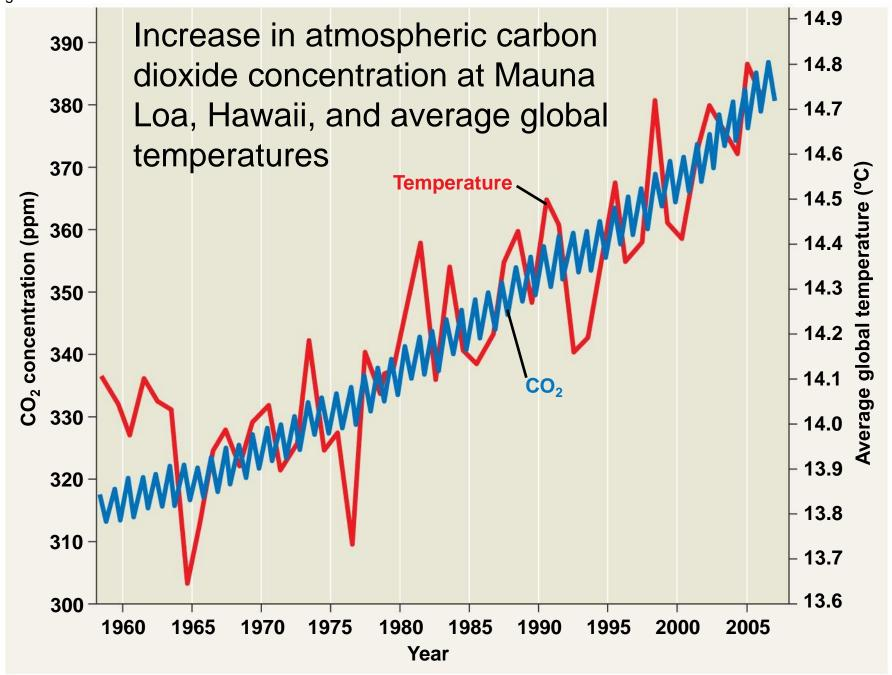
Fig. 55-20



Greenhouse Gases and Global Warming


- One pressing problem caused by human activities is the rising level of atmospheric carbon dioxide
- Due to the burning of fossil fuels and other human activities, the concentration of atmospheric CO₂ has been steadily increasing

Fig. 55-21



How Elevated CO₂ Levels Affect Forest Ecology: The FACTS-I Experiment

- The FACTS-I experiment is testing how elevated CO₂ influences tree growth, carbon concentration in soils, and other factors over a ten-year period
- The CO₂-enriched plots produced more wood than the control plots, though less than expected
- The availability of nitrogen and other nutrients appears to limit tree growth and uptake of CO₂



Copyright © 2008 Pearson Education, Inc., publishing as Pearson Benjamin Cummings.

The Greenhouse Effect and Climate

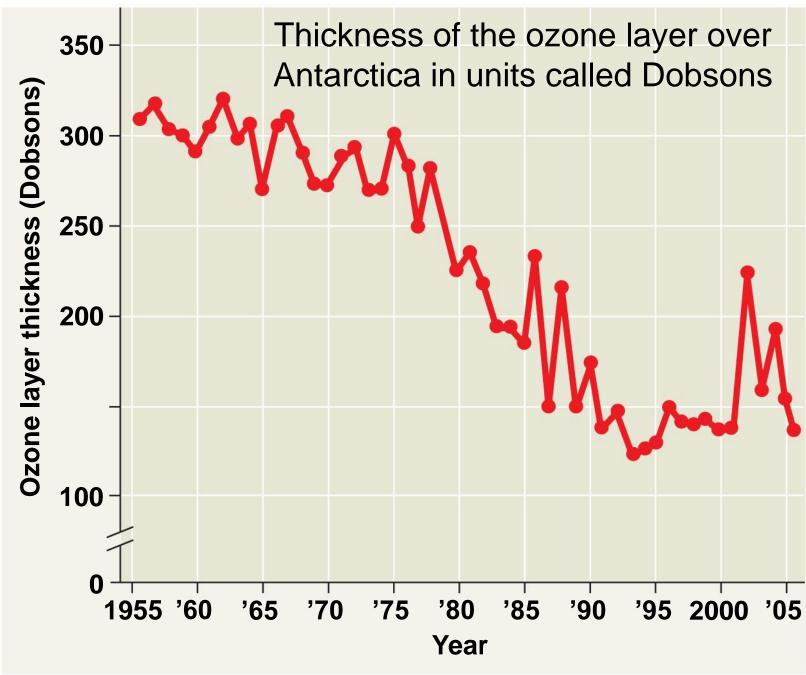
- CO₂, water vapor, and other greenhouse gases reflect infrared radiation back toward Earth; this is the greenhouse effect
- This effect is important for keeping Earth's surface at a habitable temperature
- Increased levels of atmospheric CO₂ are magnifying the greenhouse effect, which could cause global warming and climatic change

- A warming trend would also affect the geographic distribution of precipitation
- Global warming can be slowed by reducing energy needs and converting to renewable sources of energy
- Stabilizing CO₂ emissions will require an international effort

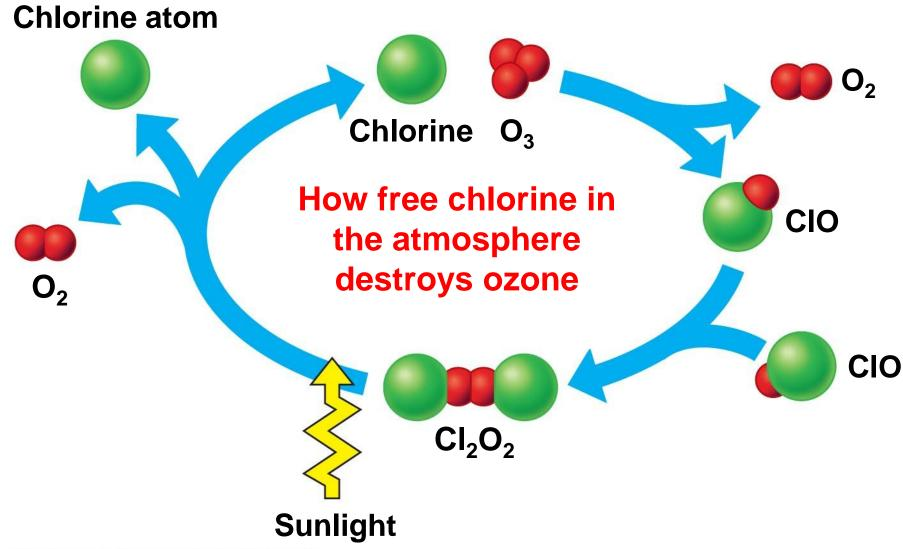
Depletion of Atmospheric Ozone

- Life on Earth is protected from damaging effects of UV radiation by a protective layer of ozone molecules in the atmosphere
- Satellite studies suggest that the ozone layer has been gradually thinning since 1975

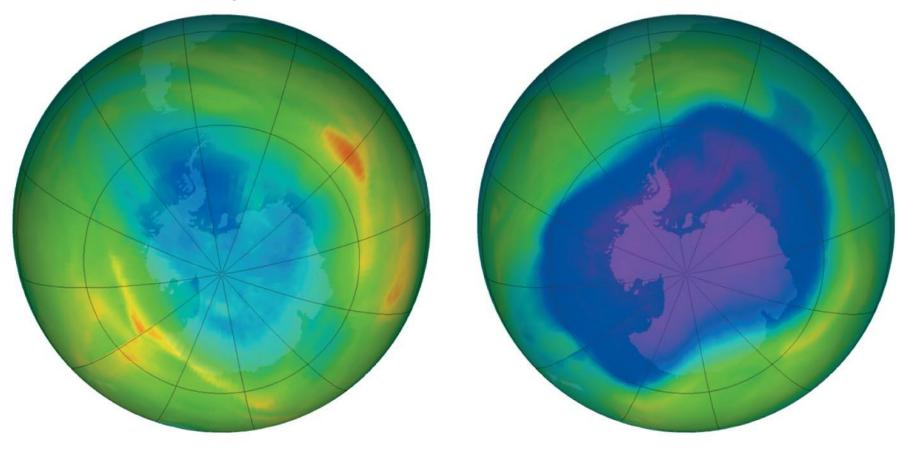
Fig. 55-23



Destruction of atmospheric ozone probably results from chlorine-releasing pollutants such as CFCs produced by human activity



Scientists first described an "ozone hole" over Antarctica in 1985; it has increased in size as ozone depletion has increased



(a) September 1979

(b) September 2006

- Ozone depletion causes DNA damage in plants and poorer phytoplankton growth
- An international agreement signed in 1987 has resulted in a decrease in ozone depletion

You should now be able to:

- Explain how the first and second laws of thermodynamics apply to ecosystems
- 2. Define and compare gross primary production, net primary production, and standing crop
- 3. Explain why energy flows but nutrients cycle within an ecosystem
- 4. Explain what factors may limit primary production in aquatic ecosystems

- 5. Distinguish between the following pairs of terms: primary and secondary production, production efficiency and trophic efficiency
- Explain why worldwide agriculture could feed more people if all humans consumed only plant material
- Describe the four nutrient reservoirs and the processes that transfer the elements between reservoirs

- 8. Explain why toxic compounds usually have the greatest effect on top-level carnivores
- Describe the causes and consequences of ozone depletion